Mpumalanga Practical Shooting Association

MPSA League Shoot

Hosted by



14 February 2015
LVHA Shooting Range
Piet Retief

Stage	Name	Min. rounds	Stage weight %
1	Strong Hand / Weak Hand	32	17.9
2	Move	30	16.8
3	Cabin Fever	18	10.1
4	Be my Valentine	22	12.3
5	Oops, Weak Hand	9	5.0
6	Shine Like a Diamond	32	17.93
7	Run	27	15.1
8	Aim Small, Miss Small	9	5.0
	Total Rounds:	179	

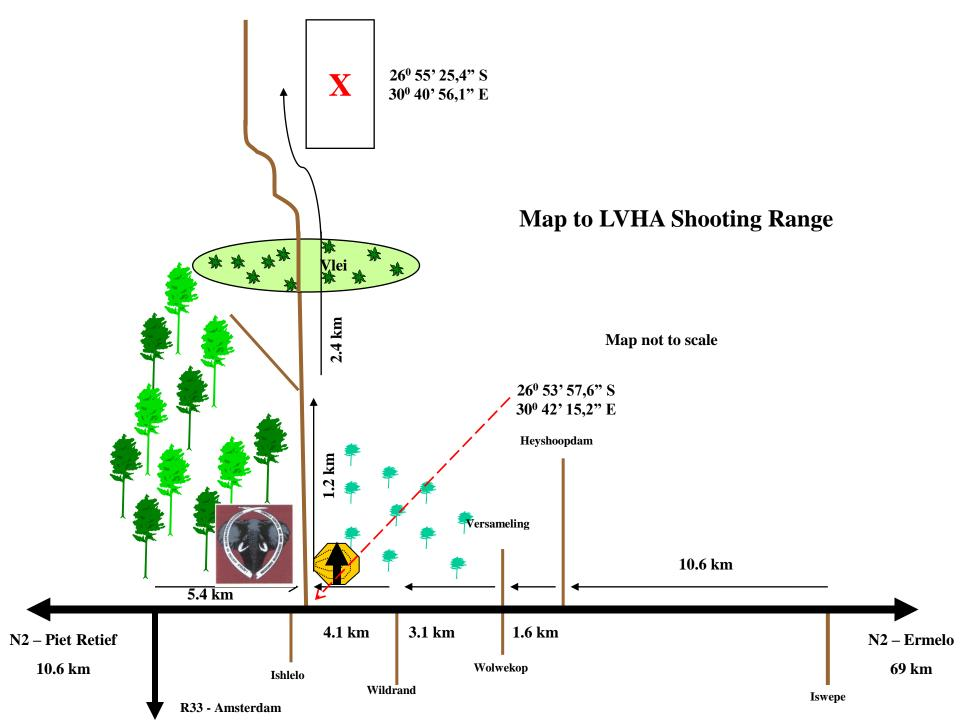
- 1. The latest IPSC rules will apply.
- 2. A Safe Area will be provided for all un-bagging, indexing and bagging.
- 3. All competitors and spectators on the range must wear eye and hearing protection.
- 4. Deviations from the published course design may be implemented where this is done to enhance safety and/or course quality and to comply with the relevant rules.
- 5. Registration for the match will start from 7:30.
- 6. RO briefing will start at 8:00.
- 7. The match will commence at 9:00.

Match Officials

Match Director: Denzil Venske Chief Range Officer: Johan Prinsloo

Arbitration Committee: Will be appointed if required.

The Piet Retief Practical Shooting Club whishes you a safe and enjoyable shoot.



Strong Hand

Weak Hand

Targets: 14 IPSC Targets

4 Penalty Targets

2 Poppers

2 Plates

Distance: 3 - 15m

Min. Rounds: 32

Stage 1:

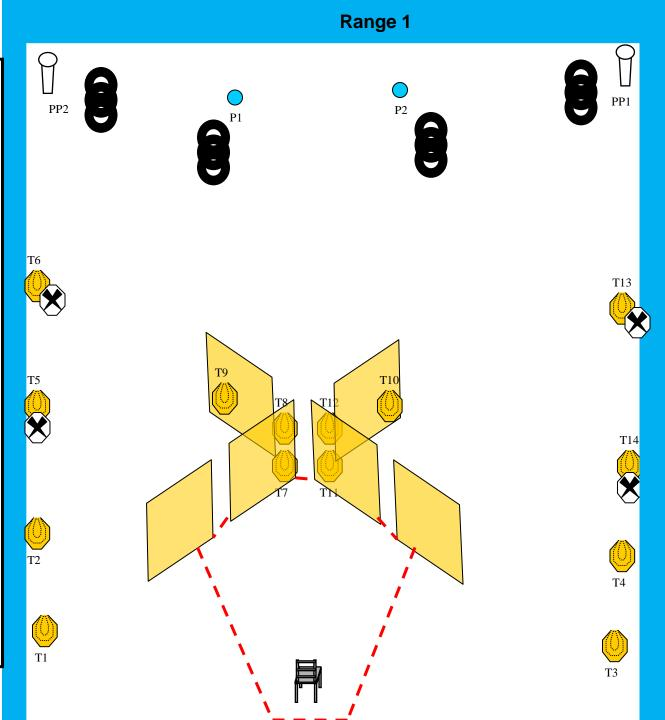
Start: Audible signal

Stop: Last shot

Briefing: Competitor starts seated on chair. Firearm loaded and holstered, hands on knees. On signal engage targets as they become visible while remaining in the demarcated area.

Penalties: As per latest IPSC

rules.



Stage 2: Move it

Targets: 13 IPSC Targets

9 Penalty Targets

2 Poppers

2 Plates

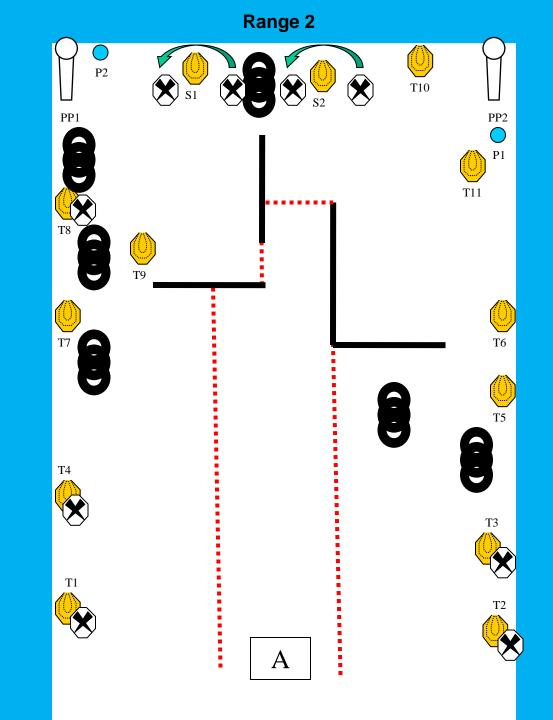
Distance: 5 - 10m

Min. Rounds: 30

Start: Audible signal

Stop: Last shot

Briefing: Competitor starts in A. Firearm loaded and holstered, hands on knees. On signal engage targets as they become visible while remaining in the demarcated area. PP1 activates S2, PP2 activates S1, both remain visible.



Stage 3: Cabin Fever

Targets: 7 IPSC Targets

2 Poppers

2 Plates

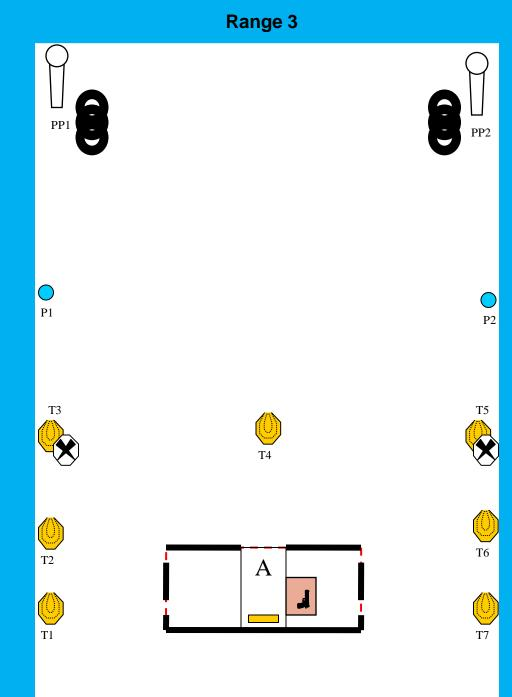
Distance: 3 - 15m

Min. Rounds: 18

Start: Audible signal

Stop: Last shot

Briefing: Competitor starts lying on his/her back on the bed (A). Firearm loaded and placed on table either side of bed, hands behind head. On signal engage targets as they become visible while remaining in demarcated area.



Stage 4: Be my Valentine

Targets: 11 IPSC Targets

2 Penalty Targets

Scoring: Comstock

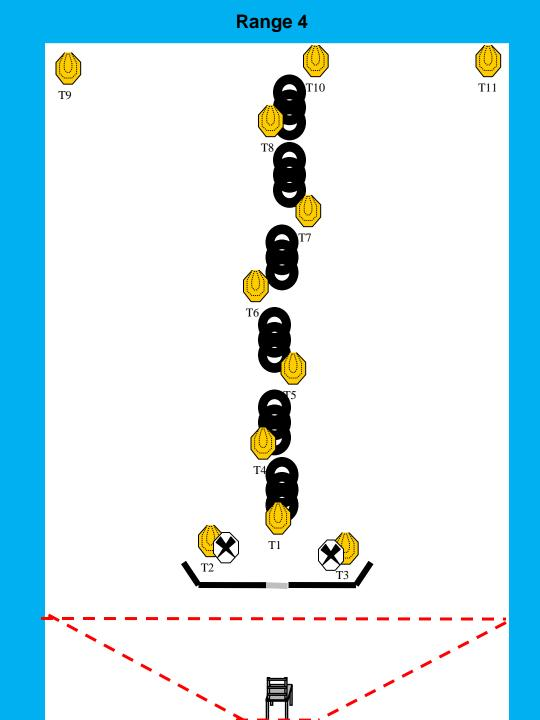
Distance: 3 - 15m

Min. Rounds: 22

Start: Audible signal

Stop: Last shot

Briefing: Competitor starts seated, firearm loaded and holstered. Hands on knees. On signal engage T1 – T10, while remaining in the demarcated area.



Stage 5: Oops, Weak Hand

Targets: 4 IPSC Targets

1 Popper

Distance: 5 - 15m

Min. Rounds: 9

Start: Audible signal

Stop: Last shot

Briefing: Competitor starts toes touching drum. Firearm loaded and placed on drum, hands interlaced on head. On signal engage targets with weak hand while remaining behind drum.

Penalties: As per latest IPSC rules.

Range 5



PP1



T



T



т



T1



Stage 6: Shine Like a Diamond

Targets: 13 IPSC Targets

4 Penalty Targets

2 Poppers

4 Plates

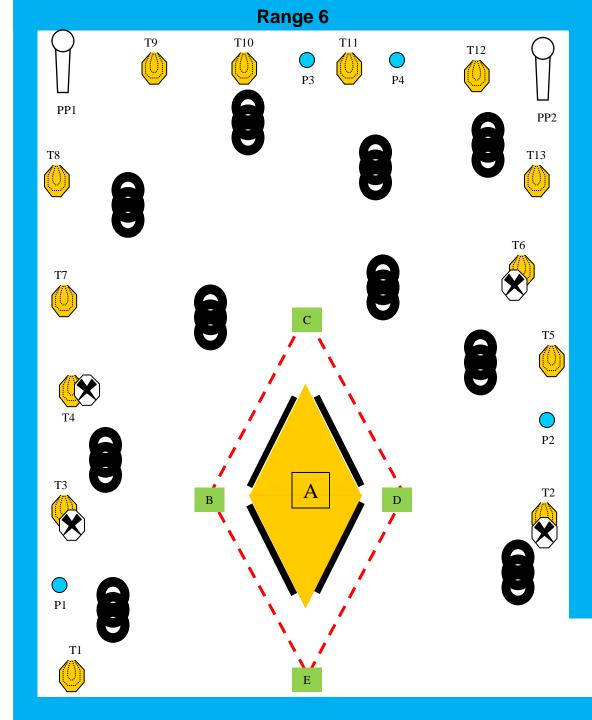
Distance: 5 - 15m

Min. Rounds: 32

Start: Audible signal

Stop: Last shot

Briefing: Competitor starts in A. Firearm unloaded and holstered, hands relaxed at sides. All magazines placed on B and/or C and/or D and/or E, no magazine on person. On signal engage targets as they become visible while remaining in the demarcated area.



Stage 7: Run

Targets: 12 IPSC Targets

6 Penalty Targets

3 Poppers

Distance: 5 - 15m

Min. Rounds: 27

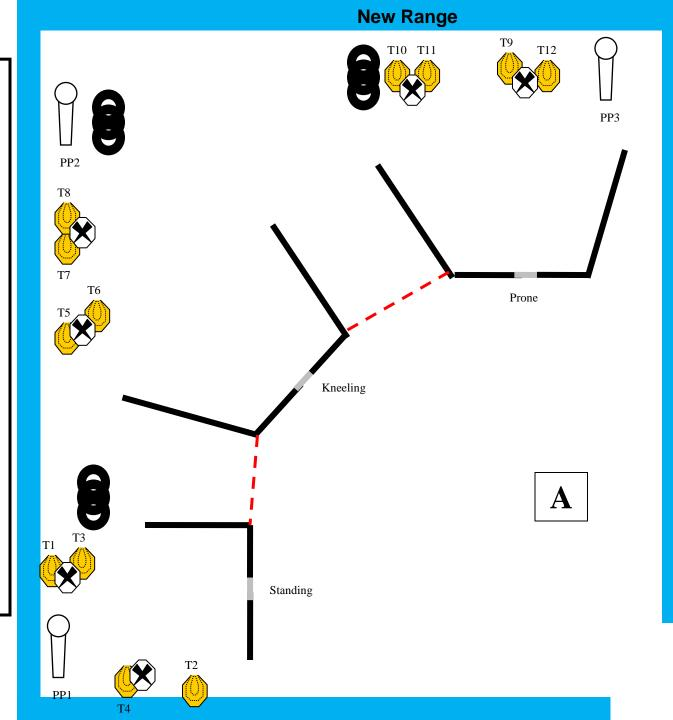
Start: Audible signal

Stop: Last shot

Briefing: Competitor starts in A, hands relaxed at sides. Firearm unloaded and holstered. On signal engage targets as they become visible through apertures, while remaining in demarcated area.

Penalties: As per latest IPSC

rules.



Stage 8: Aim Small, Miss Small

Targets: 3 IPSC Targets

2 Poppers

1 Plate

Distance: 10 - 40m

Min. Rounds: 9

Start: Audible signal

Stop: Last shot

Briefing: Competitor starts in A. Firearm loaded and holstered, hands relaxed at sides. On signal engage targets as they become visible. Briefcase at 35m. If shooter crosses the 35m line, the briefcase must be held in the weak hand while engaging targets. Shooter may not cross the 10m line.

