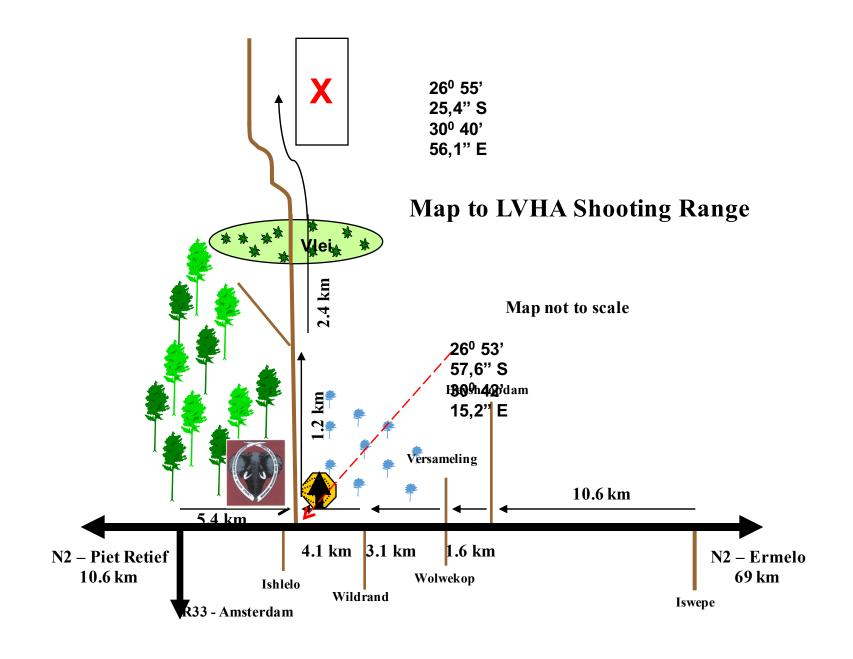
Mpumalanga Practical Shooting Association 2-Gun League #2 Hosted By



6 August 2016

LVHA Shooting Range Piet Retief

Stag e	Name	Min Rounds (Rifle)	Min Rounds (Shotgun)	Stage Weight %	
1	Dab a little		12		
2	Flying Fox		14		
3	Flash Dash	18			
4	Easy Now	10			
5	As fast as you can		8		
6	Gangsters Paradise	20			
7	Johnny , you check (R)	20			
8	Kentucky		28		
	Total Rounds	58	62		
1.	The latest IPSC rules will apply.				
2.	A Safe Area will be provided for all un-bagging, indexing and bagging.				
3.	All competitors and spectators on the range must wear eye and hearing protection.				
4.	Deviations from the published course design may be implemented where this is done to enhance safety and/or course quality and to comply with the relevant rules.				
5.	Registration for the match will start from 7:30.				
6.	RO briefing will start at 8:00				
7.	The match will commence at 9:00				
8.	Match Officials				
	Match Director	Match Director Denzil Venske			
	Chief Range Officer		Johan Prinsloo		
	Arbitration Committee		Will be appoin	ted if required	
	Stats Official/s Kyle van Deventer				
The	The Piet Retief Practical Shooting Club whishes you a safe and enjoyable shoot.				



Range 7	

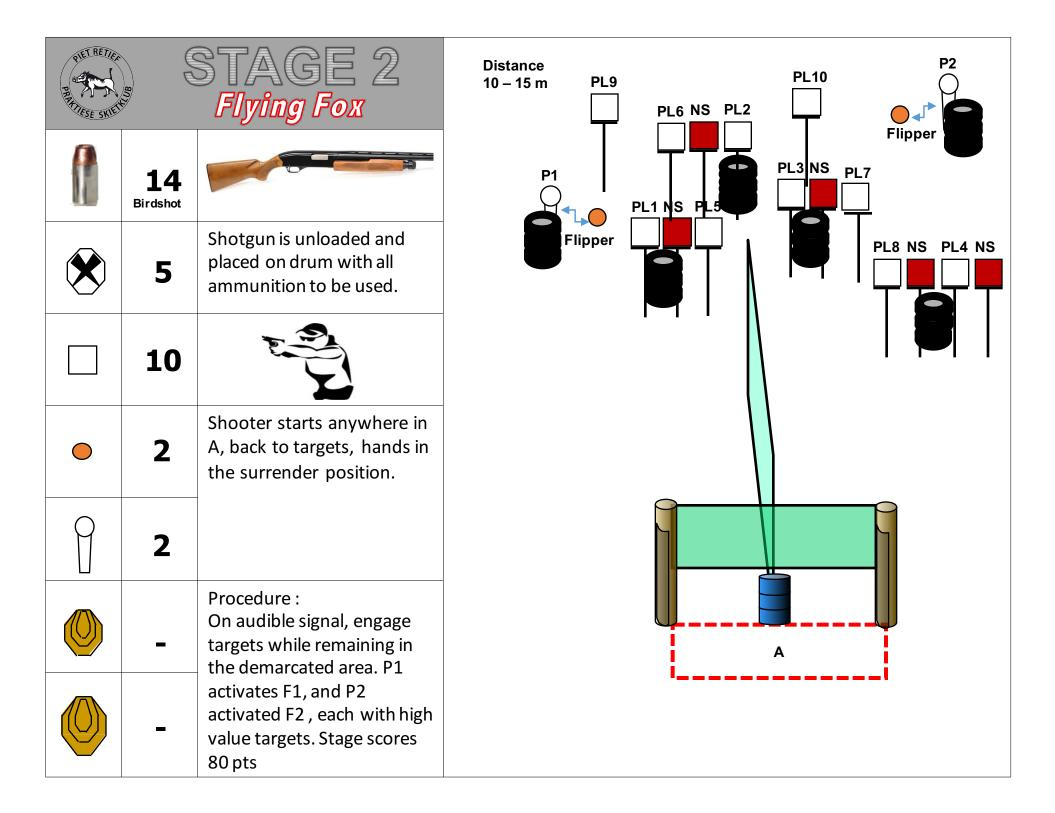
Range 6
Range 5
Range 4
Range 3
Range 2
Range 1

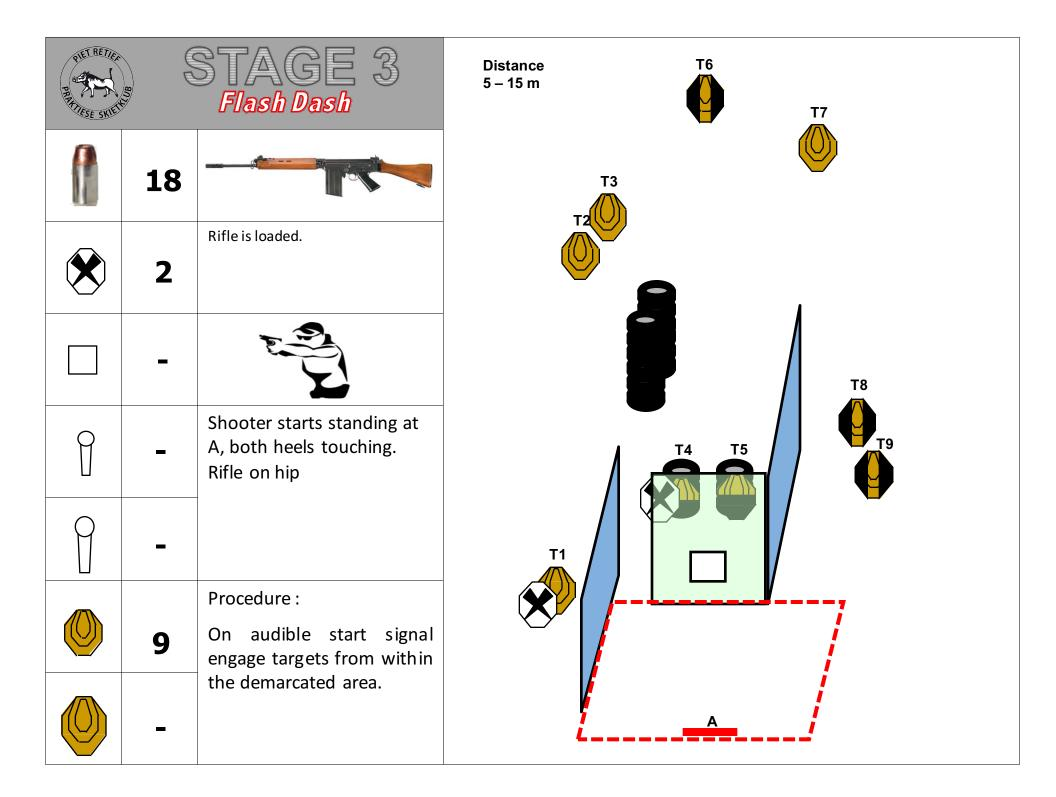


Range 8	Shotgun Range
---------	------------------

Stage	A	С	D	М	NO SHOOT	PROCEDURAL	TIME
1							
2							
3							
4							
5							
6							
7							
8							
Total							

PRET RETURN		STAGE 1 Dab a little	Distance 5 – 20 m
	12 Birdshot		NS PL2 PL3NS PL4 NS PL5 NS PL5 NS
	5	Shotgun is loaded.	NS NS NS NS NS
\bigcirc	6		
	2	Shooter starts heals touching demarcated area.	
	-		
	_	Procedure: On audible start signal engage targets from within	
	-	the demarcated area. Clays are high value targets. Stage scores 80 pts	<u>A</u>





STAGE 4 Easy now					
	10				
*	1	Rifle is loaded, chamber empty, place flat on table on either side of bridge.			
9	-				
	-	Shooter starts standing on bridge facing down range.			
	-				
	5	Procedure: On audible start signal engage targets while remaining in the demarcated area. Shooter to engage targets remaining unsupported.			
	-				



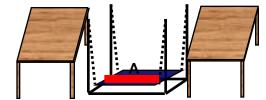




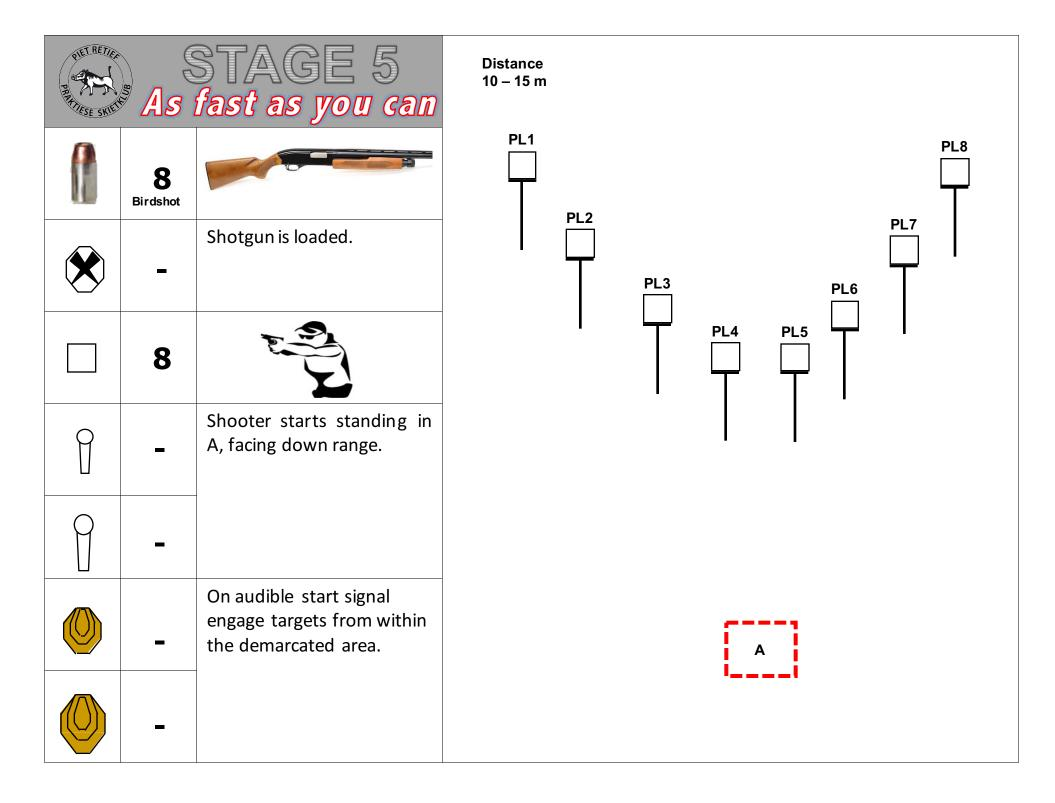


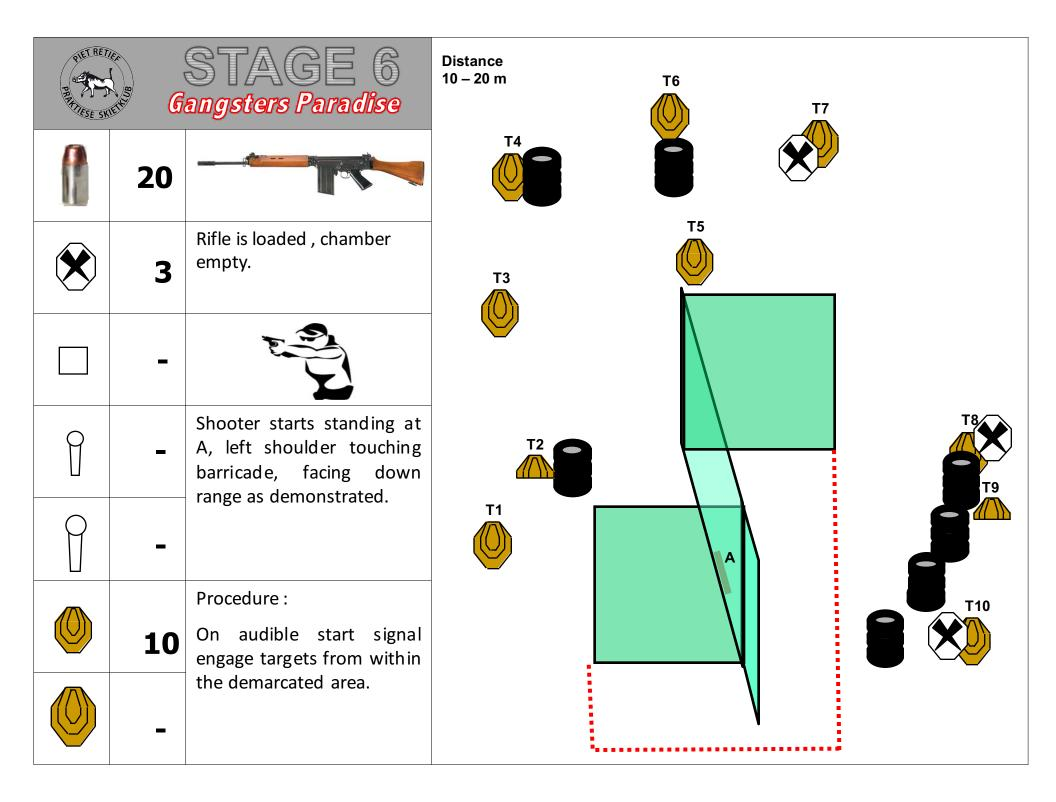


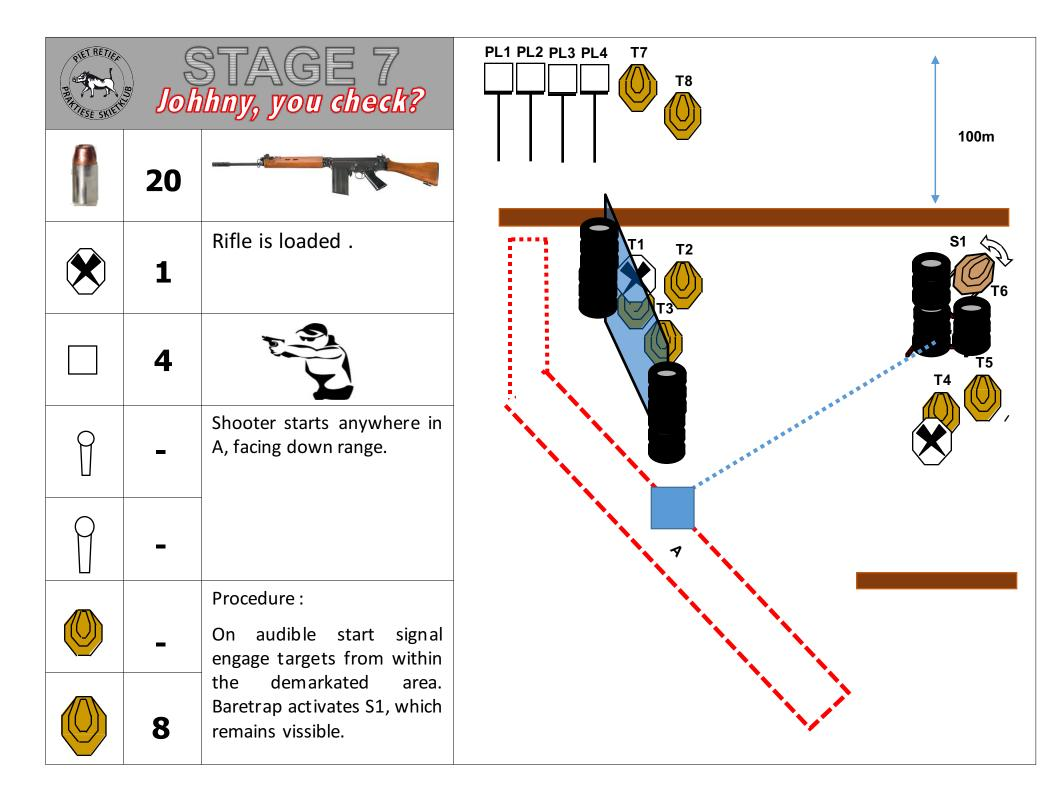




Distance 10 – 15 m







STAGE 8 Kentucky					
	28 Birdshot				
*	9	Shotgun is loaded			
	28				
	_	Shooter starts standing in A with toes touching demarcated area, holding			
	-	rope in strong hand.			
	_	Procedure: On audible start signal engage targets from within			
	-	the demarcated area.			

