## MPSA RIFLE League 1 20<sup>th</sup> Sep 2020

RANGE	Stage	MIN. ROUNDS	POSSIBLE POINTS	STAGE % ROUNDS	STAGE % POINTS	Poppers	Plates	IPSC Targets	IPSC Mini Targets
1	1	10	50	8%	8%	0	6	2	0
2	2	26	130	20%	20%	4	0	11	0
3A	3	18	90	14%	14%	0	0	9	0
3B	4	10	50	8%	8%	0	0	0	5
4	5	16	80	9%	12%	0	0	8	0
6	6	14	70	11%	11%	0	0	0	7
8	7	17	85	23%	13%	5	0	6	0
9	8	22	110	18%	17%	4	2	8	0
Totals		133	665	100%	100%	13	8	44	12



## <u>Sportsman Like Behavior –</u> <u>Work Together!</u>

- Remain with your detail throughout the shoot.
- Help patch, score and pick up poppers and plates, every stage.
- Help others with collection of "Doppies" after every shoot.
- Sign your score sheet at the end of the stage.
   Vanishing shooters get ZERO score.

VENUE: Ngodwana Shooting Range

DATE: 20<sup>th</sup> Sep 2020
 REGISTRATION: 07H30 to 08H00
 RO BRIEFING: 07H30 to 07H45

• START: 08H00

• ENTRY FEE: R200 / Dependents R100

• REFRESHMENTS: No catering please provide your

own

#### **Note to Shooters / Spectators**

Vehicle Access on to the range is restricted.

No parking on the range please.

For your own safety, strictly no climbing on or over walled barricades.



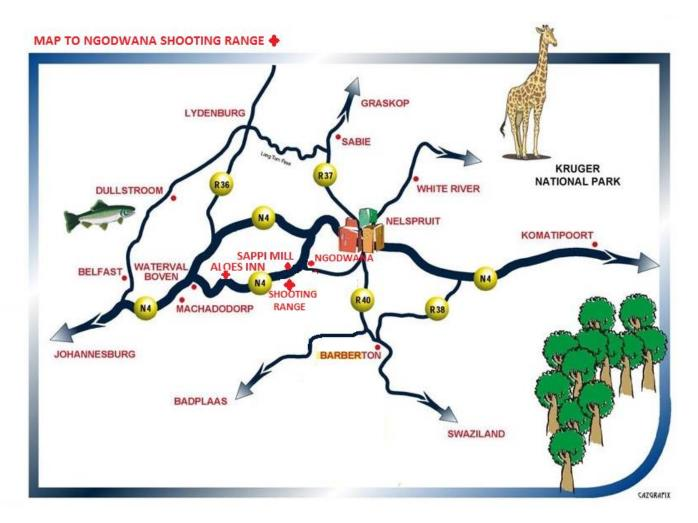
#### **RULES**

- The competition will be run according to the current IPSC rules.
- The wearing of eye and ear protection will be required during all stages of the match for participants and spectators
- No testing of the range equipment will be allowed prior to or during the match
- Additional no shoots or barricades may be added to stages to enhance safety of all competitors and spectators
- No bagging, un-bagging or indexing will be allowed on the range, to be done in the safety area or under supervision of the range officer on the line.
- No Ammo permitted in safety areas

MATCH DIRECTOR : A.T. Olivier
RANGE MASTER : H Du Preez
CRO : Hennie Koch

ARBITRATORS: Three delegates to be appointed by Match Director as and when

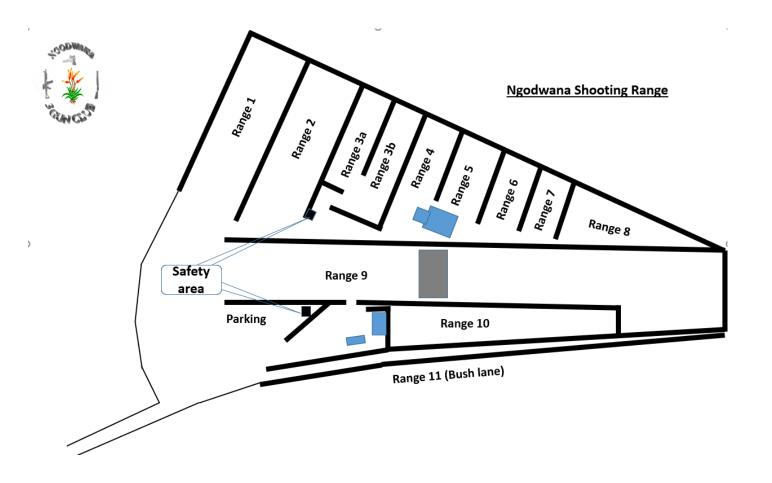
required





#### Map to Ngodwana Shooting Range



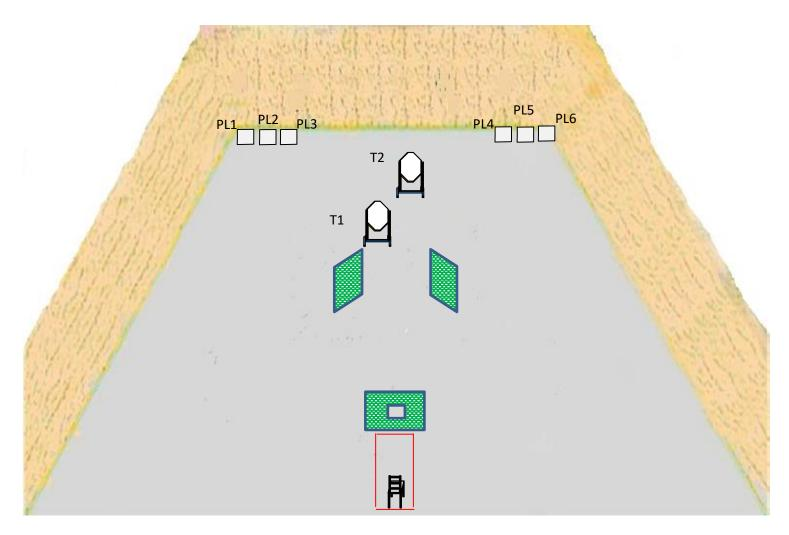


# RIFLE MATCH 20 Sep 2020 8 Stages

Minimum of 133 Rounds Required

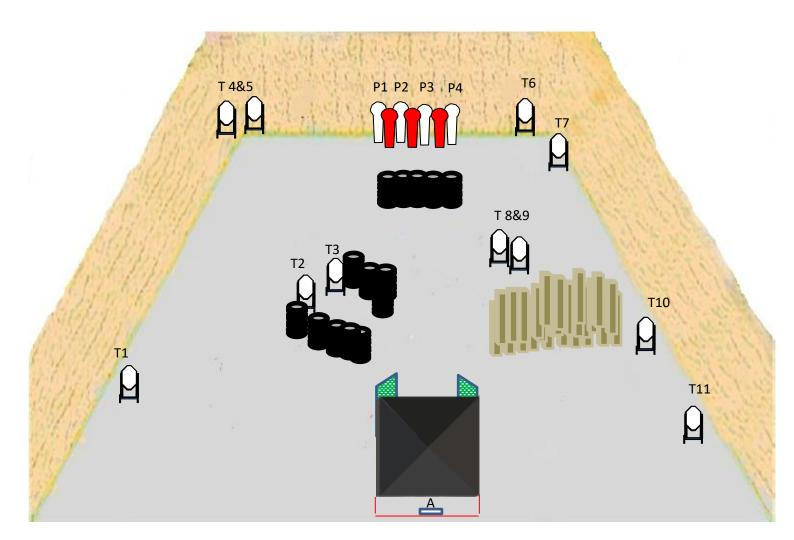
Note:

All Targets will be White
All paper no Shoots will be Brown with Red Cross
All steel no shoots will be red



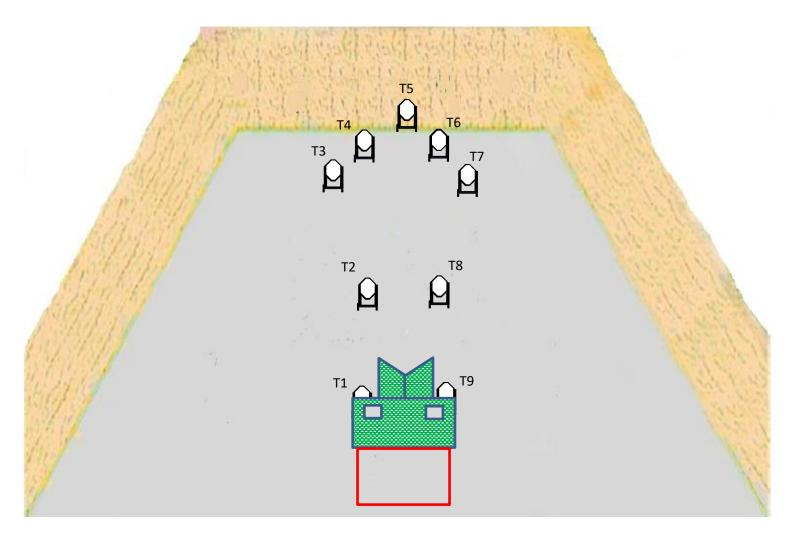
**Stage Briefing** 

Туре	Short course			2						
Number of to be score		10 (MA 8)		2			]		4 4	
Max poin	ts	50						6		
Distance		35-51m						D		
Start		Audible signal			<i>(</i> )					
	5	VI					$\wedge$			
by	3.0.	Firearm loaded Option 1								
Start position/Procedure		Sitting on chair as o	demonstra	ted. On st	art signal (	engage tar	gets from	within the	e demarcat	ted
Safety an	gle	180°, Backstop hei	ght in elev	ation						



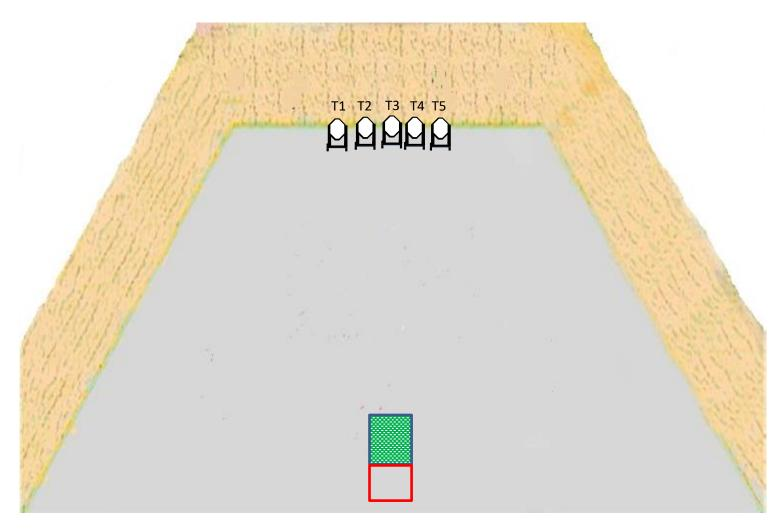
Stage Briefing

Туре	Long course			11						
Number to be sco	of rounds ored	26 (MA15)		11			4			
Max poi	nts	130		4						
Distance		10-51m		4						
Start		Audible signal					$\bigvee$			
I B	SC						$\wedge$			
P	J.C.	Firearm loaded Option 2 bolt closed		3						
Start position/Procedure		Heels touching A. C	On audible	signal eng	gage targe	ts from wit	hin the de	emarcated	area	
Safety a	Safety angle 180°, Backstop h		ght in elev	ation						



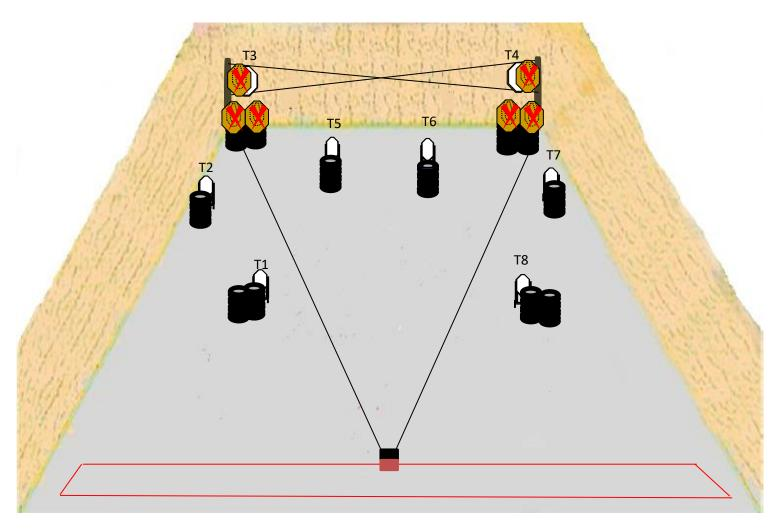
**Stage Briefing** 

Туре	Medium course			9						
Number to be sco	of rounds ored	18 (MA9)		9			4		-	
Max poi	nts	90								
Distance	<b>!</b>	5-20m								
Start		Audible signal					$\bigvee$			
I P	SC				•		$\langle$			
P	J.C.	Firearm loaded option 1			1					
Start position/Procedure		Standing anywhere	e. On start	signal eng	age target	s from wit	hin the de	marcated	area	
Safety a	ngle	180°, Backstop hei	ght in elev	/ation						



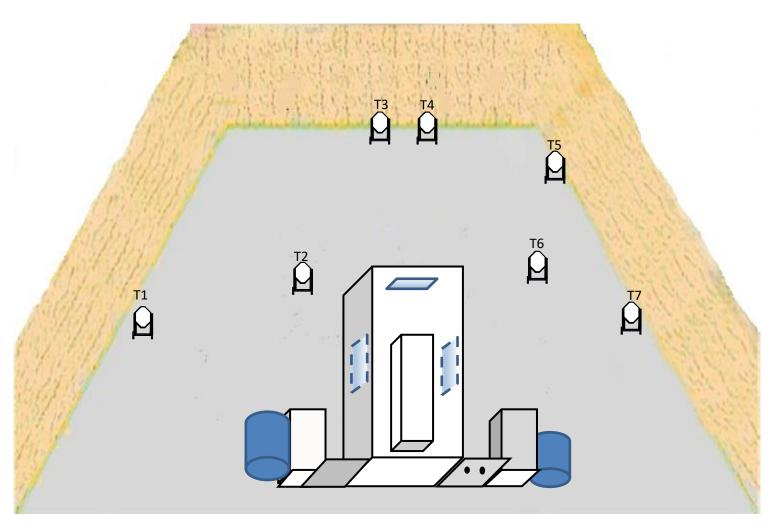
**Stage Briefing** 

Туре	Short course									
Number to be sco	of rounds ored	10 (MA5)				5	4		-	
Max poi	nts	50								
Distance	<b>:</b>	20m								
Start		Audible signal					$\bigvee$			
LP	SC	VIII .								
T.	V.	Firearm loaded Option 3								
Start position	/Procedure	Standing anywhere	e. On start	signal eng	age target	s from wit	thin the de	marcated	area	
Safety a	ngle	180°, Backstop he	ight in ele	vation						

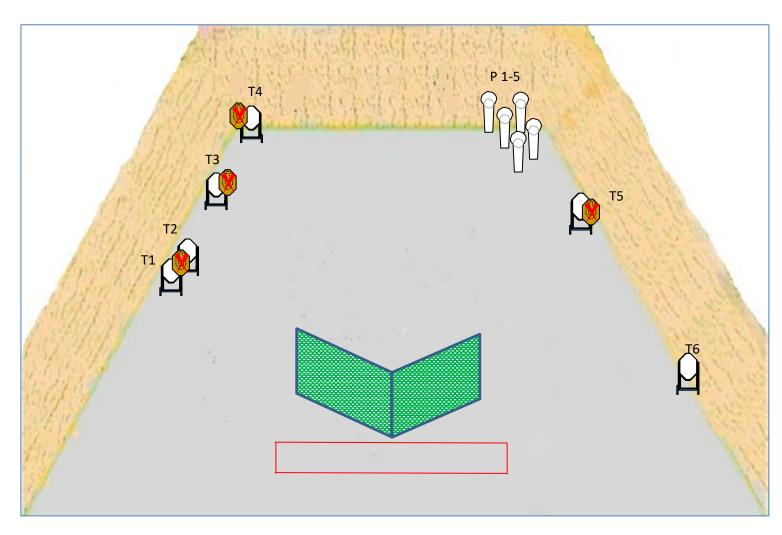


### Stage Briefing

Type Number to be sco	Medium course of rounds	16 (MA8)		8	0		e . e		€ A €		
Max poir		80									
Distance		8-20m									
Start		Audible signal					V		$\mathbf{X}$		
IP	SC	1		6	9						
P	d.	Firearm loaded Option 1									
Start position/Procedure		Anywhere in the de Stepping on the be			-		_	-			
Safety ar	ngle	180°, Backstop height in elevation									

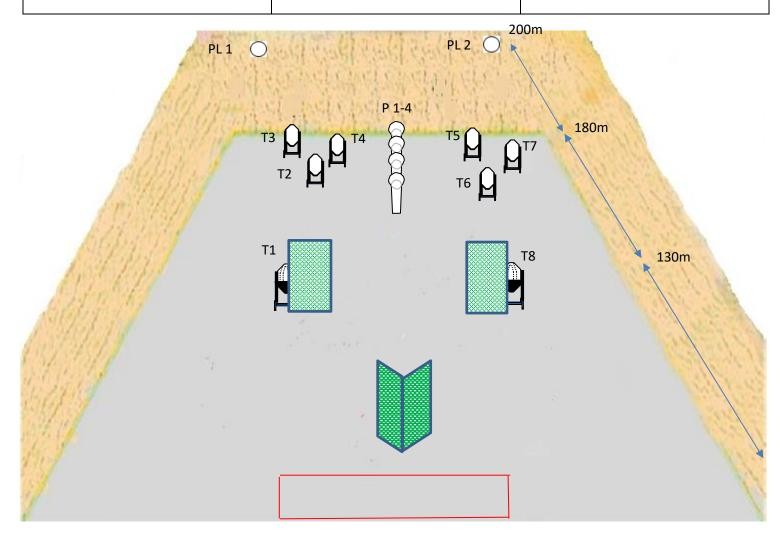


Туре	Short course									
Number to be sc	r of rounds ored	14 (MA7)				7	-		4	
Max po	ints	70								
Distance	e	5-20m								
Start		Audible signal								
I B	NSC.				<b>S</b>		$\wedge$			
	W.	Firearm loaded Option 1			1					
Start position	n/Procedure	Standing anywhere platform)	e. On start	signal eng	age target	s from wi	thin the de	emarcated	area (Susp	pended
Safety a	ıngle	180°, Backstop he	ight in ele	vation						



#### **Stage Briefing**

Type Number	Medium course of rounds	17(MA11)		6	0		e . e		£ .	
Max poi		85		_						
Distance	<b>!</b>	5-52m		5						
Start		Audible signal		4						
I B		VI		4			$\wedge$			
P	J.C.	Firearm loaded Option 3			1					
Start position/Procedure		Anywhere in the darea.	emarcated	d area. On	audible si	gnal engag	e targets	from withi	n the dem	arcated
Safety a	Safety angle 180°, Backstop he			ation						



#### **Stage Briefing**

Туре	Long course			8			e * e			
Number to be so	r of rounds ored	22 (MA14)		0			4		4	
Max poi	ints	110		4				2		
Distance	e	150-200m		4				2		
Start		Audible signal								
LP	SC									
T. I.	₹.	Firearm loaded Option 1								
Start position/Procedure		Anywhere in the de demarcated area.	emarcated	area. On	audible sig	gnal engag	e targets f	rom withi	n the	
Safety a	ngle	180°, Backstop hei	ght in elev	ation						