# MPSA 2 Gun League 2 28 Jun 2018



RANGE	NAME	WEAPON	STAGE	MIN ROUNDS	POSSIBLE POINTS	STAGE %	STAGE %
MANGE	IVAIVIL	WEATON	STAGE	WIIIV ROONDS	103318221011113	ROUNDS	POINTS
1	Shotgun 1	M/Rifle & SG	1	24 .22 & 15 Slug	120 & 75	14% & 18%	24% & 17%
2	Shotgun 2	M/Rifle & SG	2	12 .22 & 12 Bird	60	12% & 14%	12% & 13%
3	Shotgun 3	M/Rifle & SG	3	13 .22 & 13 Bird	65	13% & 16%	13% & 15%
7	Shotgun 4	M/Rifle & SG	4	16 .22 & 11 Buck 9 pellets	80	16% & 13%	16% & 18%
8	Shotgun 5	M/Rifle & SG	5	23 .22 & 23 Bird	115	23% & 28%	23% & 26%
9	Shotgun 6	M/Rifle & SG	6	10 .22 & 10 Bird	50	10% & 12%	10% & 11%
	Totals			MR 98 & SG 83	MR 490 & SG 445	100%	100%

VENUE: Ngodwana Shooting Range

DATE: 28<sup>th</sup> Jun 2018
 REGISTRATION: 07H30 to 08H15
 RO BRIEFING: 08H00 to 08H30

• START : 08H30

ENTRY FEE: Members R150 per event

REFRESHMENTS ON SALE

#### **Note to Shooters / Spectators**

Vehicle Access on to the range is restricted.

No parking on the range please.

For your own safety. Strictly no climbing on or over walled barricades.

## <u>Sportsman Like Behavior –</u> <u>Work Together!</u>

- Remain with your detail throughout the shoot.
- Help patch, score and pick up poppers and plates, every stage.
- Help others with collection of "Doppies" after every shoot.
- Sign your score sheet at the end of the stage.
   Vanishing shooters get ZERO score.

#### **RULES**

- The competition will be run according to the current IPSC rules.
- The wearing of eye and ear protection will be required during all stages of the match for participants and spectators
- No testing of the range equipment will be allowed prior to or during the match
- Additional no shoots or barricades may be added to stages to enhance safety of all competitors and spectators
- No bagging, un-bagging or indexing will be allowed on the range, to be done in the safety area or under supervision of the range officer on the line.
- No Ammo permitted in safety areas

MATCH DIRECTOR: AT Olivier RANGE MASTER : M McAllister

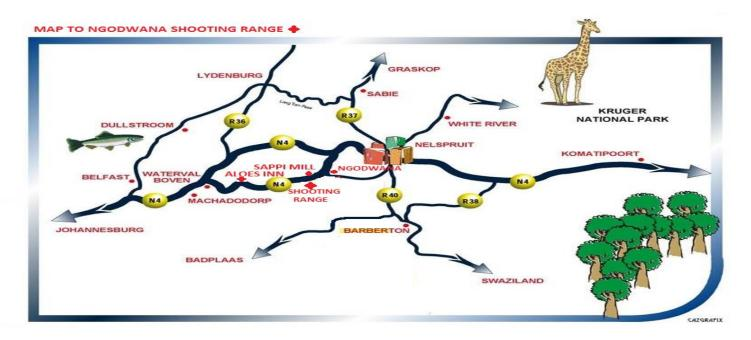
CRO : J De Beer or R Le Cluss

ARBITRATORS: Three delegates to be appointed

by Match Director as and when

required





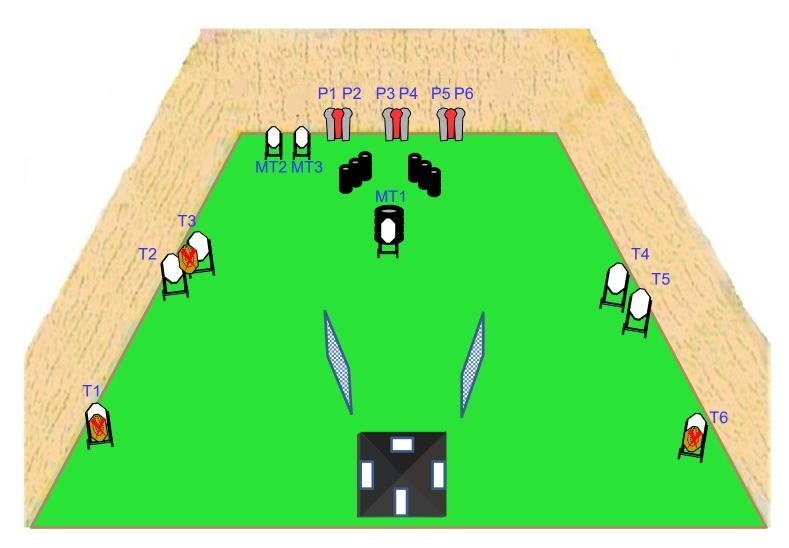


Map to Ngodwana Shooting Range



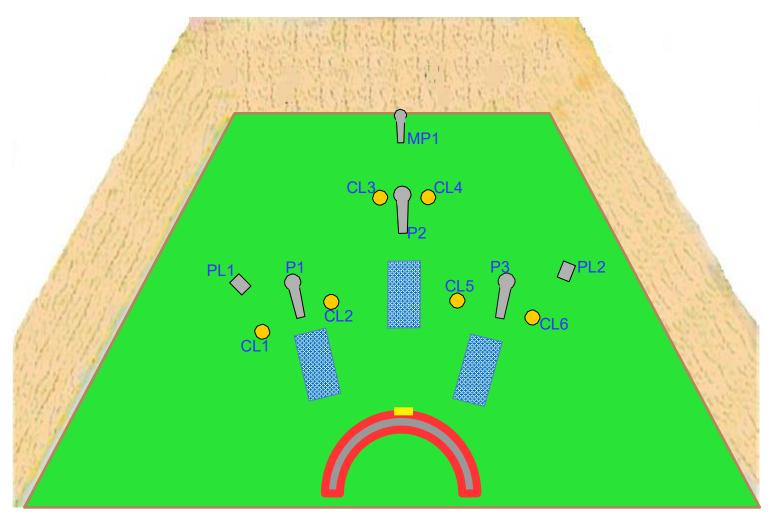
Ngodwana Shooting Range Lay-out





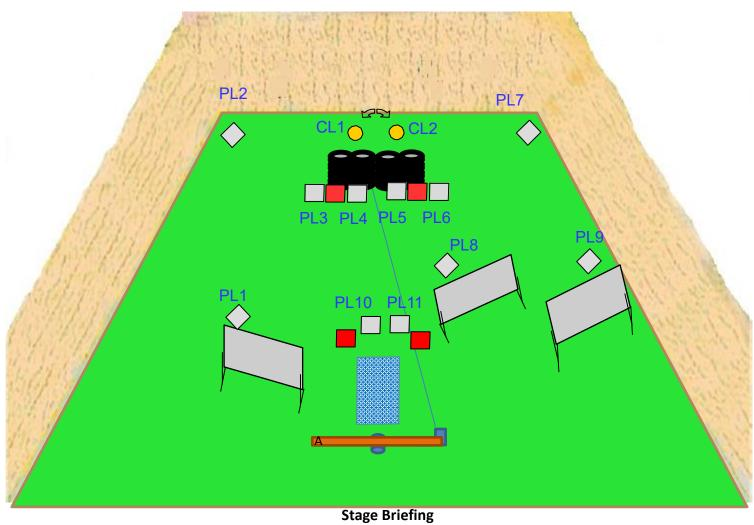
**Stage Briefing** 

Туре	Medium course			6		3				
Number to be so	r of rounds ored	SG 15 MR 24		6		0	4		4	
Max po	ints	SG 70 MR 120		6						
Distance	e	5-52m								
Start		Audible signal		3			$\mathbf{X}$		X	
	No.									
I.P. S.C.		Firearm unloaded Option 3		3	1					
Start po		Shooter starts sitting on the chair in the ops room as demonstrated, shotgun in the gun rack. On audible signal engage all targets as they become visible from within the demarcated area.							k. On	
Safety a	ıngle	180°, Backstop height in elevation								

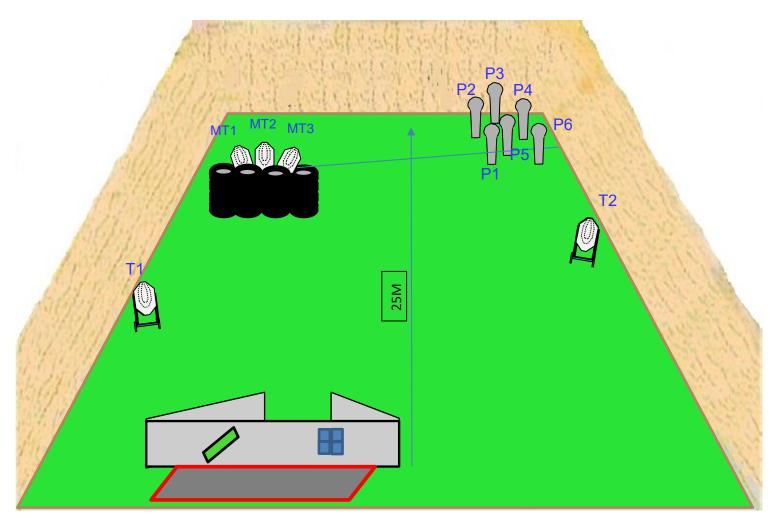


## Stage Briefing

Туре	Medium course									
Number to be so	r of rounds ored	12							-	
Мах ро	ints	60						_		
Distance	e	8-20m		3		1		2		6
Start		Audible signal					$\mathbf{X}$			
LP	SC				<b>6</b>					
	w.	Firearm loaded Option 1								
Start po	sition	In area A, at least one toe touching the mark, as demonstrated.								
Procedu	Procedure After the start signa			targets fro	m within th	ne demarc	ated area.			
Safety a	Safety angle 180°, Backstop height in elevation									

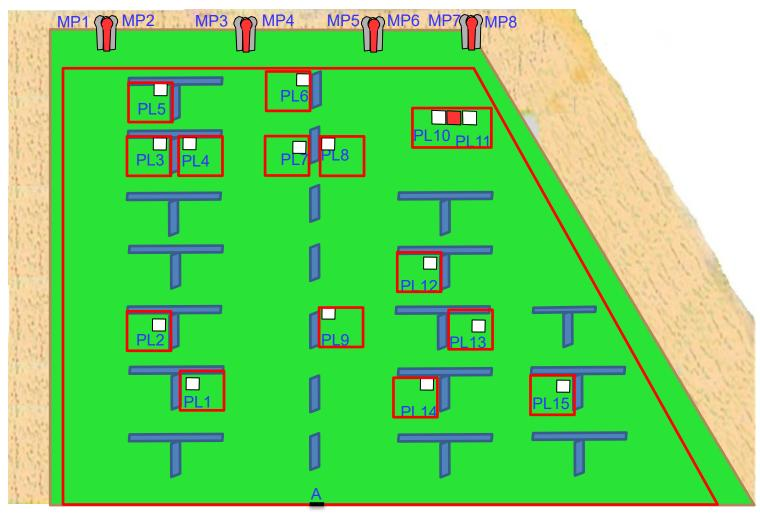


Туре	Medium course	Name of the second					e * e			
Number to be sc	r of rounds ored	13					4		4	
Max points		65								
Distance	е	5-18m						11		2
Start		Audible signal					$\times$			
I P	NS.C.	1			<b>6</b>					
T	₩.	Firearm loaded Option 1			1					
Start po	Start position  Start standing on pivoting platform facing downrange both feet in marked area A.								Far and	
After the start signal engage targets from the pivoting platform only as they become visible. For of the platform will activate swinger CL1-2 which remains visible.						. Far end				
Safety a	ingle	180°, Backstop height in elevation								



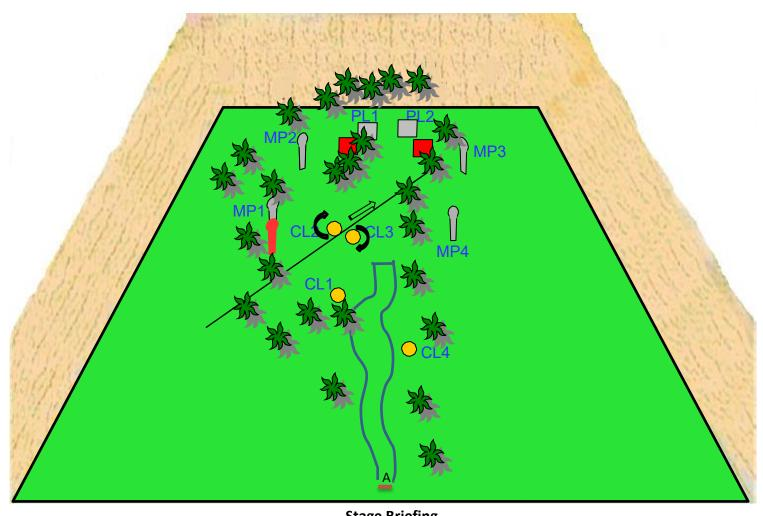
## **Stage Briefing**

Туре	Medium course	Muly Muly		2		3			« x «	
Number to be sc	r of rounds ored	SG 11/MR 16		_		3			q	
Max points		80		6			_			
Distance	e	10-52m		J						
Start		Audible signal					$\mathbf{X}$		$\mathbf{X}$	
IP	SC				•		<b>V</b> .			
T.	₩.	Firearm loaded Option 1	1		1					
Start po Procedu		After the start signal engage targets from the demarcated area, popper 6 activates swinger MT1-3 which remains visible.								
Safety a	ingle	180°, Backstop height in elevation								



**Stage Briefing** 

Туре	Long course						€ A 6		( A (	
Number to be sc	r of rounds ored	23							4	
Max po	ints	115								
Distance	e	8-70m				8		15		
Start		Audible signal					$\mathbf{X}$			
LP	S.C.	7			<b>6</b>		<b>/</b> -\			
	W.	Firearm loaded Option 1			1	4				
Start po	sition	Start with one heel touching A.								
Procedu	ıre	On audible signal engage targets as they become visible.								
Safety a	ingle	180°, Backstop height in elevation								



**Stage Briefing** 

Туре	Medium course									
Number to be sc	r of rounds ored	10							4	
Max points		50								
Distance	е	7-15m				4		2		4
Start		Audible signal					$\bigvee$			
I P	NSC.		<b>\(\right\)</b>		9					
Ā	<b>3.C. ★</b>	Firearm loaded Option 1				1		2		
Start po Procedu		At A. After the start signal engage targets as they become visible. Mini popper 1 activates runner/spinning CL 2 & 3.								
Safety a	afety angle 180°, Backstop height in elevation									