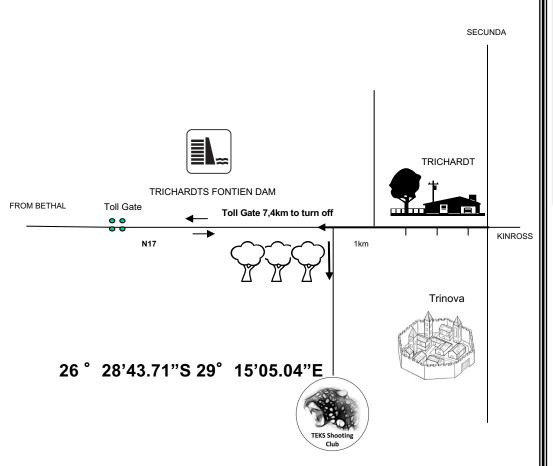
Teks League 5

2-3 Sep 2023

TEKS Shooting Club TRICHARDT

TEKS SHOOTING CLUB



STAGES

Stage	Range	Rounds	
1	1	12	
2	3	24	
3	3	12	
4	4	34	
5	5	8	
6	6	24	
7	7	12	
8	8	34	
		160	

RULES

- The competition will be run according to the current IPSC rules.
- The wearing of eye and ear protection will be required during all stages of the match for participants and spectators
- Competitors may enter more than one discipline or division but not on the same day.
- Competitors may not shoot the level 1 match before the level 2 match.
- MPSA log points will count for each additional division or discipline.
- Only the first score per discipline or division will be used for log
- Additional non shoots or barricades may be added to stages to enhance safety of all competitors and spectators
- Registration takes place from 08:00 to 08:45
- The RO briefing starts at 08:00
- The shooting competition commences 09:00

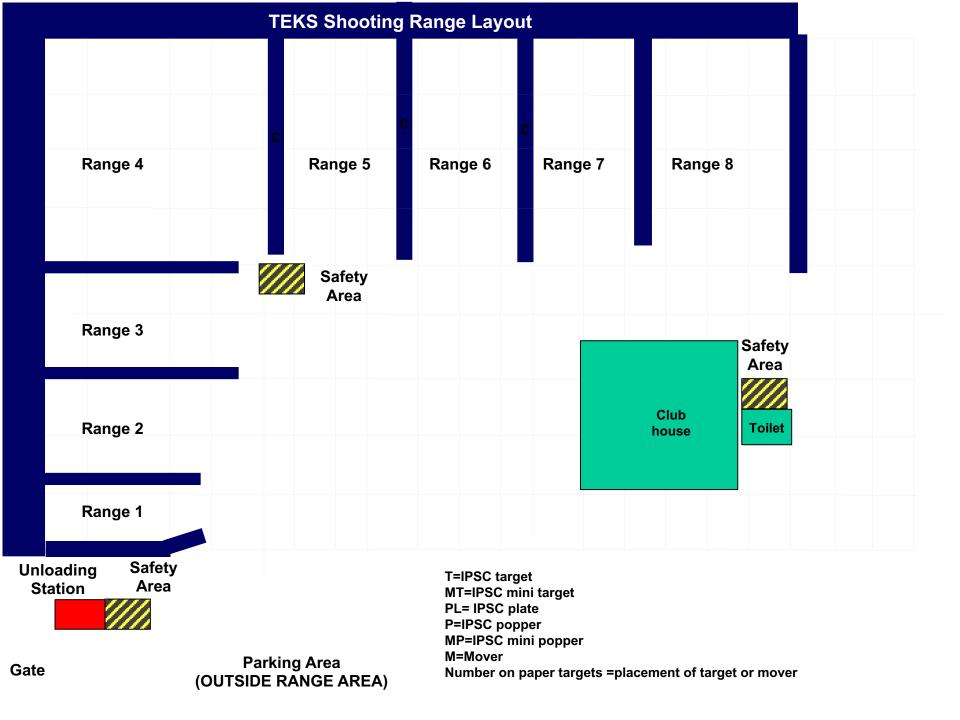
MATCH DIRECTOR: Jan Strydom

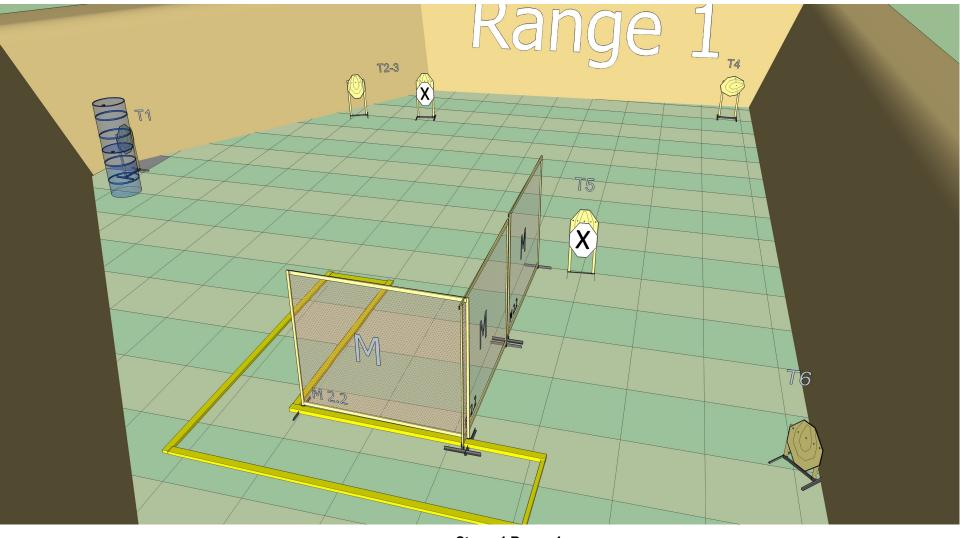
ARBITRATORS: Will be appointed on the day


CRO: Martin van Zyl

Range Master: Chrissie Wessels

STATS OFFICER: Madeleine Engelbrecht







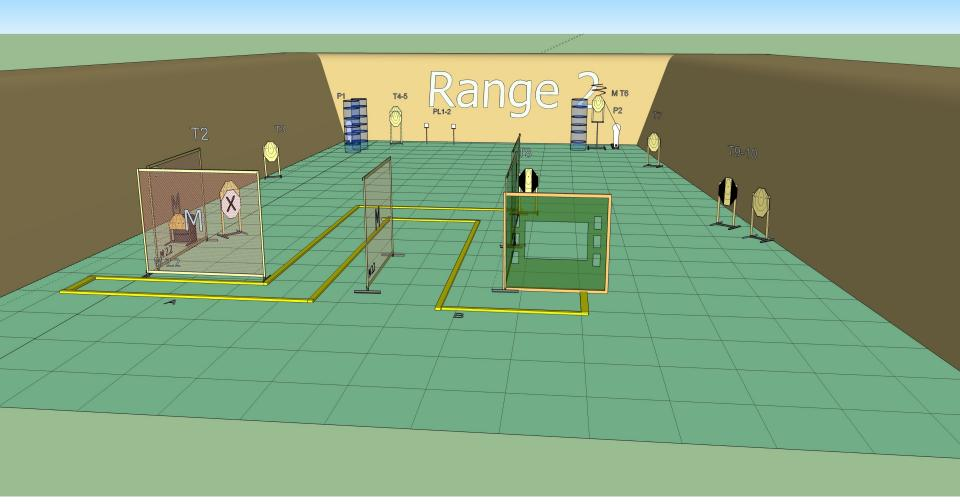
Stage 1 Range 1

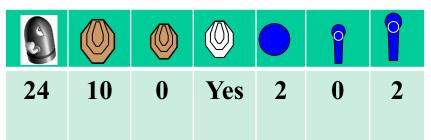
Ready condition:

PCC: Option 1

Time starts: Audible Signal

Start position: Standing relaxed in the demarcated area facing downrange. **Procedure:** On signal engage targets while remaining in the demarcated area.





Stage 2 Range 2:

Ready condition:

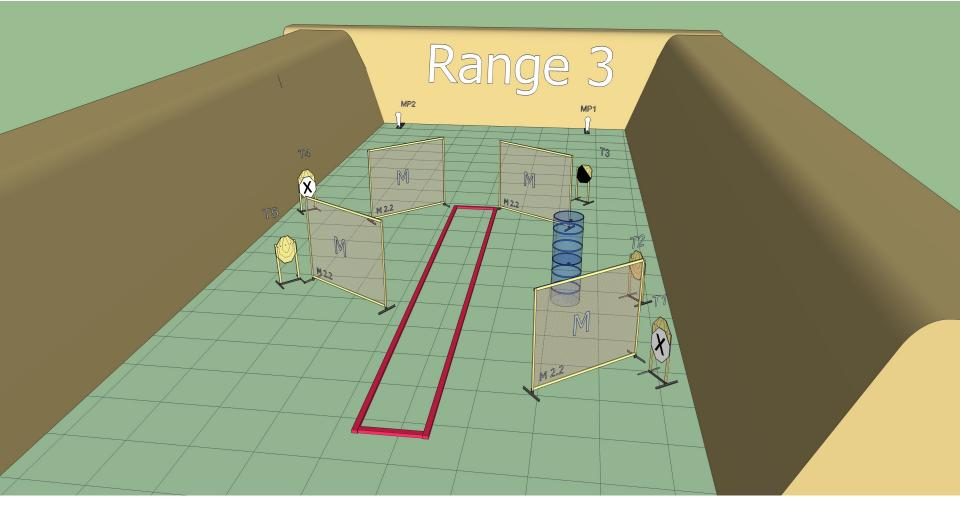
PCC: Option 1

Time starts: Audible Signal.

Start position: Standing heels touching A or B facing downrange.

Procedure: On signal engage targets while remaining in the demarcated area.

P2 will activate mover MT6 it will disappear.



12 5 0 Yes 0 2 0

Stage 3 Range 3:

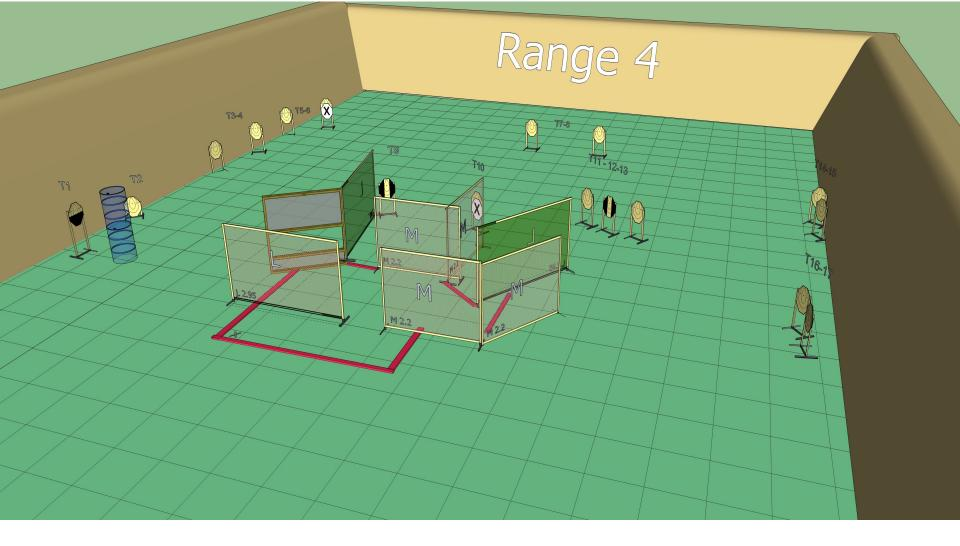
Ready condition: unloaded

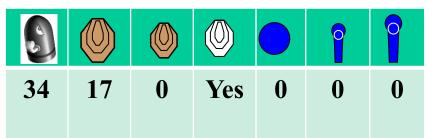
PCC: Option 3

Time starts: Audible Signal

Start position: Standing relaxed facing downrange as demonstrated.

Procedure: On signal engage targets while remaining in the demarcated area.





Stage 4 Range 4

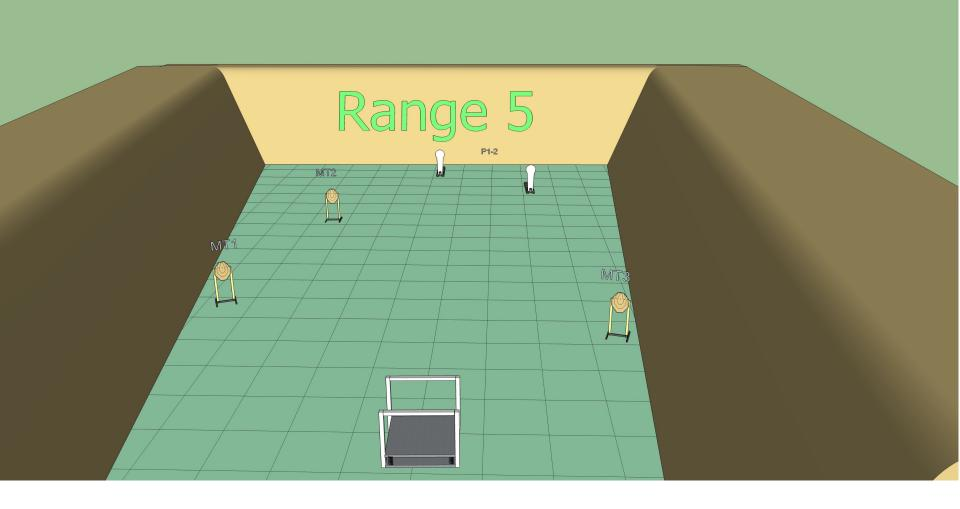
Ready condition:

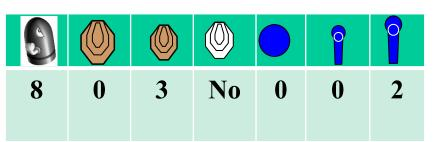
PCC: Option 1

Time starts: Audible Signal.

Start position: Heels touching X facing downrange.

Procedure: On signal engage targets while remaining in the demarcated area.





Stage 5 Range 5

Ready condition HG: Unloaded


PCC: Option 3

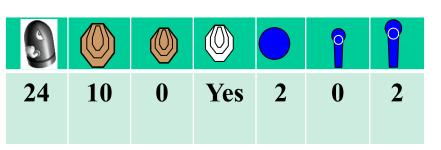
Time starts: Audible Signal

Start position: Standing facing downrange.

Procedure: On signal engage targets standing unsupported remaining in the

demarcated area.





Stage 6 Range 6

Ready condition HG

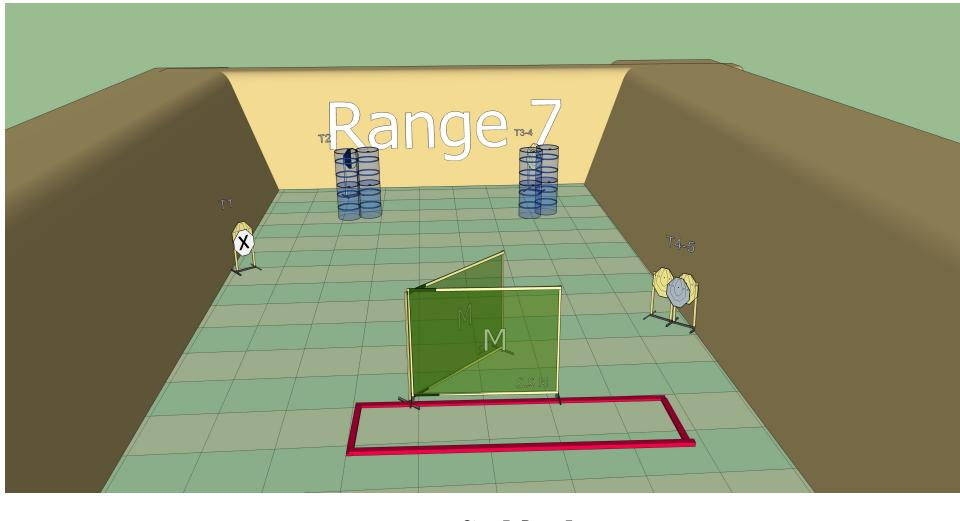
PCC: Option 1

Time starts: Audible Signal.

Start position: Standing relaxed facing downrange.

Procedure: On signal engage all targets while remaining in the demarcated

area P1 will activate mover MT3 it will remain visible.



12 6 0 Yes 0 0 0

Stage 7 Range 7 Ready condition HG

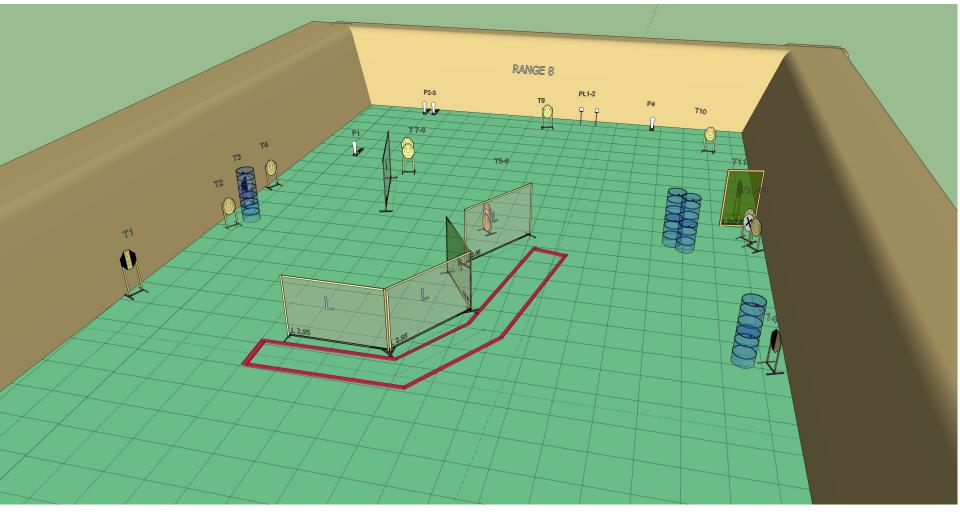
PCC: Option 1

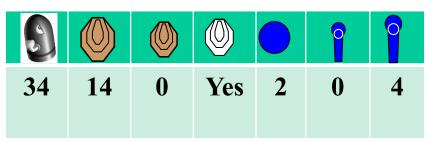
Time starts: Audible Signal

Start position: Standing relaxed facing downrange.

Procedure: On signal engage all targets while remaining in the demarcated

area.





Stage 8 Range 8

Ready condition HG

PCC: Option 1

Time starts: Audible Signal

Start position: Standing relaxed facing downrange.

Procedure: On signal engage all targets while remaining in the demarcated

area