

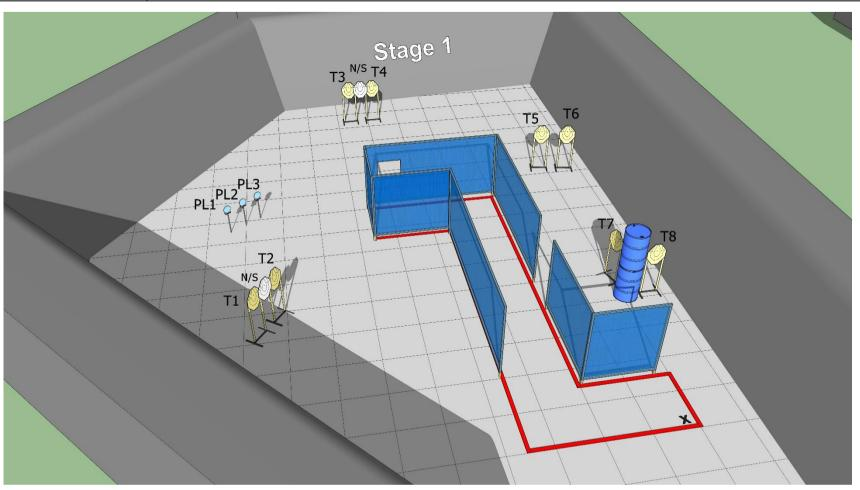


# MPSA Handgun and PCC League 2 − 6 July 2024 Hosted by Griffin Tactical and TEKS

Stage Number	Stage Type	Rounds	Points
1	MEDIUM	19	95
2	MEDIUM	20	100
3	SHORT	12	60
4	LONG	32	160
5	SHORT	10	50
6	SHORT	12	60
7	LONG	28	140
	Total	133	665

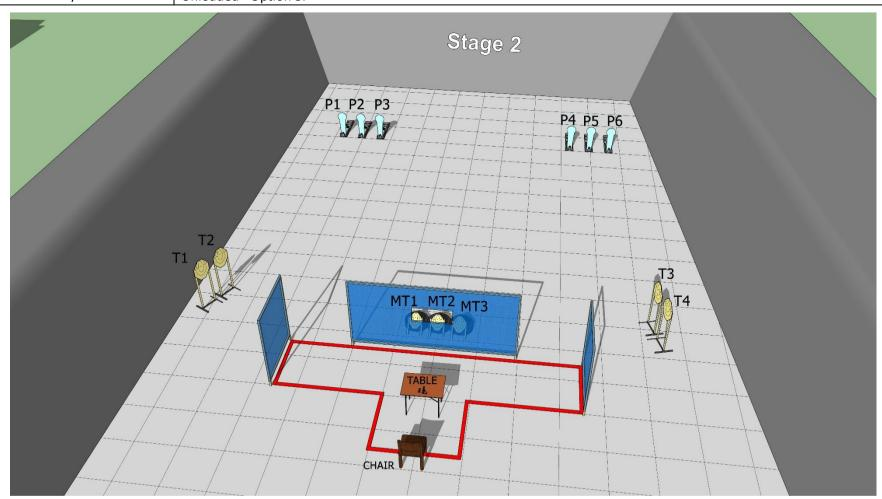
### STAGE 1 – RANGE 1

Targets:	8 IPSC TARGETS, 2 IPSC NO-SHOOT TARGETS AND 3 IPSC METAL PLATES.
Number of rounds to be scored:	19
Possible Points:	95
Time Starts:	Audible signal.
Start Position:	Competitor starts with any part of one foot touching marked area X.
Procedure:	On signal, engage Targets as they become visible while remaining within the demarcated area.
PCC Firearm Ready Condition:	Loaded - Option 1.



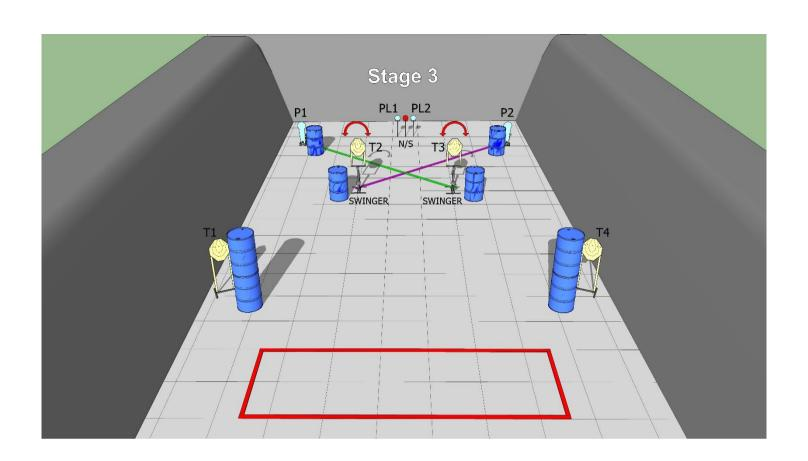
# STAGE 2 – RANGE 2

Targets:	4 IPSC TARGETS, 3 IPSC MINI TARGETS AND 6 IPSC POPPERS.
Number of rounds to be scored:	20
Possible Points:	100
Time Starts:	Audible signal.
Start Position:	Firearm placed on table facing downrange, mag-well and chamber empty. All magazines to be used placed on table. Shooter starts
	seated with hands on knees.
Procedure:	On signal, engage Targets as they become visible while remaining within the demarcated area.
PCC Firearm Ready Condition:	Unloaded - Option 3.



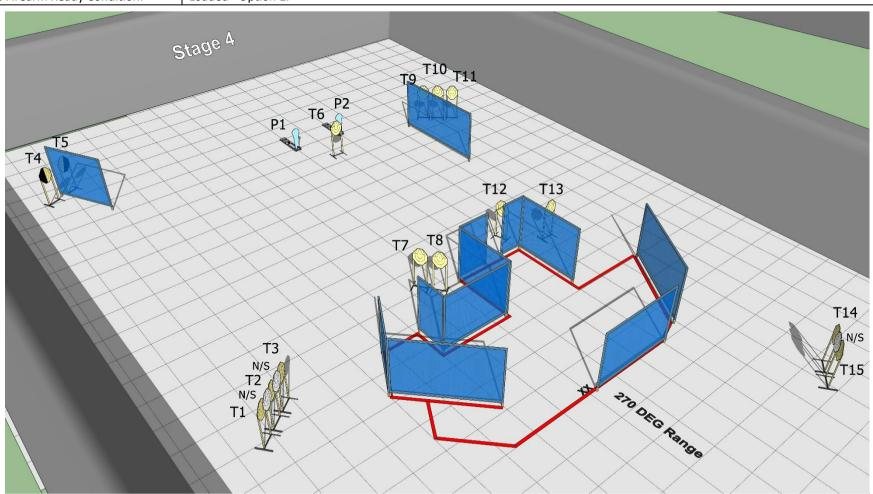
# STAGE 3 – RANGE 3

Targets:	4 IPSC TARGETS, 2 IPSC POPPERS, 2 IPSC METAL PLATES and 1 IPSC NO-SHOOT PLATE.
Number of rounds to be scored:	12
Possible Points:	60
Time Starts:	Audible signal.
Start Position:	Competitor starts anywhere in the demarcated area.
Procedure:	On signal, engage Targets as they become visible while remaining within the demarcated area. P1 activates swinger T3 and P2
	activates swinger T2 – Both remains visible.
PCC Firearm Ready Condition:	Loaded - Option 1.



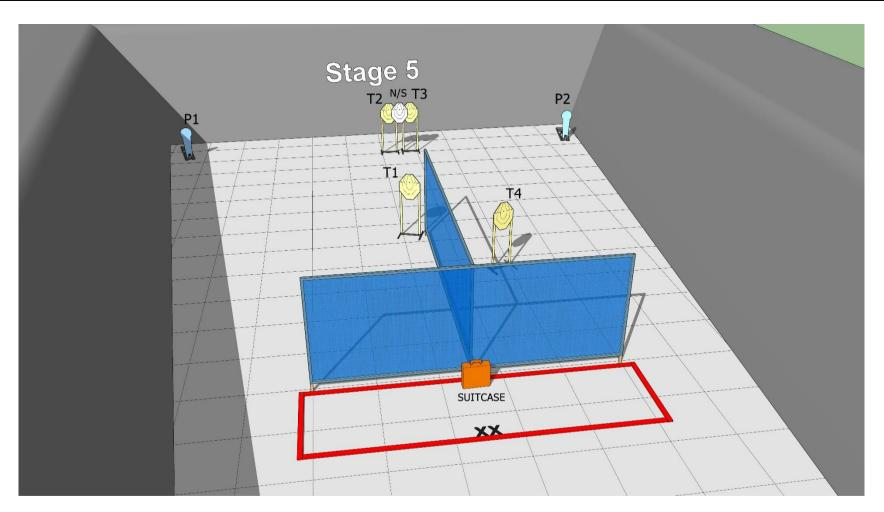
### STAGE 4 – RANGE 4

Targets:	15 IPSC TARGETS, 3 IPSC NO-SHOOT TARGETS and 2 IPSC POPPERS.
Number of rounds to be scored:	32
Possible Points:	160
Time Starts:	Audible signal.
Start Position:	Competitor starts with both heels touching mark XX.
Procedure:	On signal, engage Targets as they become visible while remaining within the demarcated area.
PCC Firearm Ready Condition:	Loaded - Option 1.



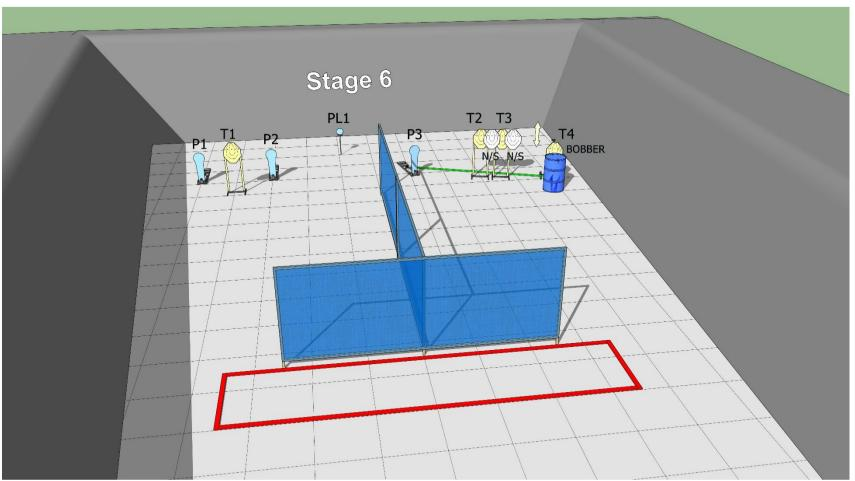
### STAGE 5 – RANGE 5

Targets:	4 IPSC TARGETS, 1 IPSC NO-SHOOT TARGET and 2 IPSC POPPER.
Number of rounds to be scored:	10
Possible Points:	50
Time Starts:	Audible signal.
Start Position:	Competitor starts with both heels touching mark XX with arms relaxed at sides.
Handgun Procedure:	Briefcase must be on the marked area. Briefcase must be in one hand when engaging targets.
PCC Procedure:	On signal, engage Targets as they become visible while remaining within the demarcated area.
PCC Firearm Ready Condition:	Loaded - Option 1.



### STAGE 6 – RANGE 6

Targets:	4 IPSC TARGETS, 2 IPSC NO-SHOOT TARGETS, 3 IPSC POPPERS AND 1 IPSC METAL PLATE.
Number of rounds to be scored:	12
Possible Points:	60
Time Starts:	Audible signal.
Start Position:	Competitor starts anywhere in demarcated area. Firearm holstered – Magazine inserted and chamber empty.
Procedure:	On signal, engage Targets as they become visible while remaining within the demarcated area. P3 activates moving target T4 which remains visible.
PCC Firearm Ready Condition:	Loaded - Option 2.



### STAGE 7 – RANGE 8

Targets:	14 IPSC TARGETS and 2 IPSC NO SHOOT TARGETS.
Number of rounds to be scored:	28
Possible Points:	140
Time Starts:	Audible signal.
Start Position:	Competitor starts anywhere in demarcated area.
Procedure:	On signal, engage Targets as they become visible while remaining within the demarcated area.
PCC Firearm Ready Condition:	Loaded - Option 1.

